Dashboard Widgets

Overview

Information on widgets that appear in the dashboard.

Dashboard Widgets

Following are the application widgets used on the dashboard. See also General for info on who sees which widgets.

Map Project Widget

Provides access to information about a map project, and a handy link to the browser.

Available to: VIEWER, SPECIALIST, LEAD, ADMIN

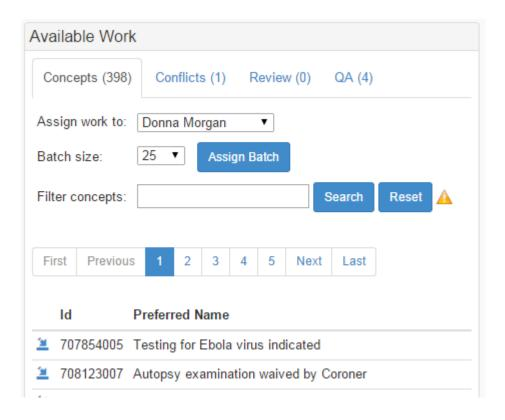


Available work widget

For assigning work. There up to four tabs that may appear here:

- Concepts seen by SPECIALISTs and LEADs
 Conflicts seen by LEADs only
- Review seen by SPECIALISTs and LEADs
 QA seen by SPECIALISTs and LEADs

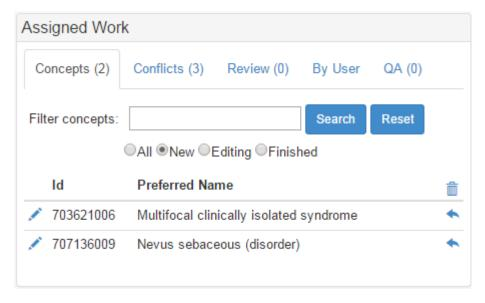
Available to: SPECIALIST (to assign themselves work), LEAD (to assign anyone work).



Assigned work widget

Much the same as the "Available work widget" but shows information about work that has been assigned to SPECIALISTs.

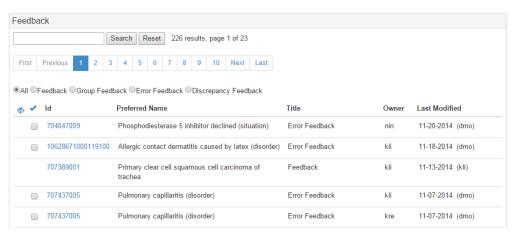
Available to: SPECIALIST, LEAD



Feedback widget

For accessing information about feedback on previously completed work.

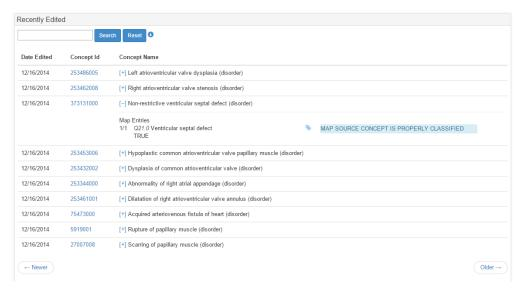
Available to: SPECIALIST, LEAD



Recently edited widget

For accessing information about recently edited concepts.

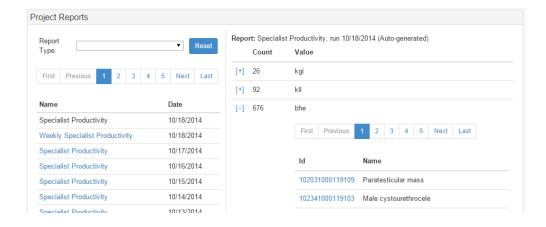
Available to: SPECIALIST, LEAD



Project reports widget

For reviewing generated reports, their results, and ultimately the concepts associated with them.

Available to: SPECIALIST, LEAD, ADMIN



QA checks widget

For generating results from QA checks and putting data into the workflow.

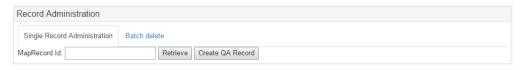
Available to: LEAD

NEED SCREENSHOT

Map record administration widget

For performing administration tasks related to map records, including adding, removing them and pushing them through a workflow.

Available to: ADMIN



Application administration widget

For creating and configuring new map projects, reports, or QA checks.

Available to: ADMIN



References/Links

• n/a