# SNOMED CT: Ontologies in support of global interoperation of the EHR SNOMED CT Showcase

October 31, 2019 November 1, 2019

James R. Campbell MD
Daniel Karlsson PhD
Dion McMurtrie BIT
Kin Wah Fung MD MS
Olivier Bodenreider MD PhD

University of Nebraska Medical Center Omaha USA
National Board of Health and Welfare Stockholm Sweden
Australian Digital health Agency Sydney Australia
National Library of Medicine Washington DC USA

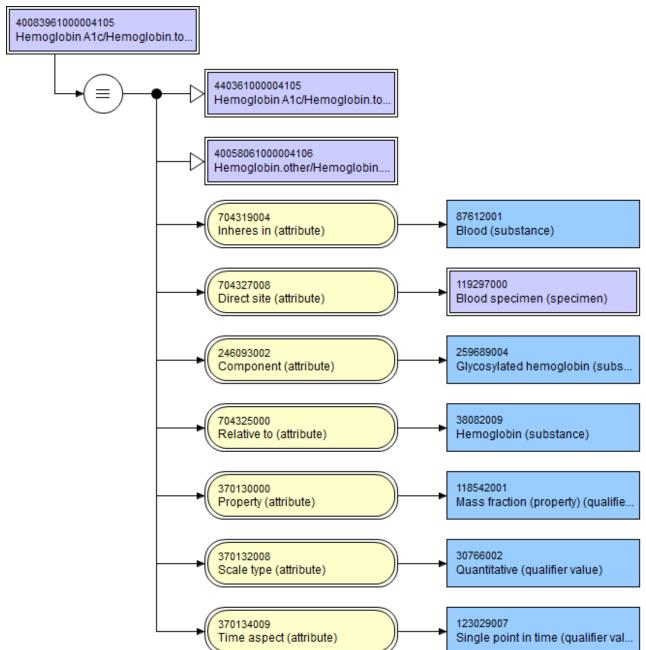


## Interoperation Use Case

- US tourist in Australia stricken with <u>acute febrile</u> <u>illness</u> presents to local physician, providing a CDA record summary to the physician for medical history.
- ➤ November 1 Session 2:
  - What are the patient's problems?
  - Does the patient have history of infections?
  - Has the patient had a low white count?
  - Is the patient on an immunosuppressant medication?
  - Is the diabetes under good control?
  - Has the patient been screened for diabetic kidney disease?

These questions require interoperation of laboratory and testing results!





LOINC:
4548-4
Hemoglobin
A1c/
Hemoglobin
.total in
Blood

### SNOMED CT Observable entities

- Representation of the results that can be observed or measured in health care
- Based on work from the areas of ontology and metrology
- From 2008, introduced in SNOMED CT in Jan 2017

## Observables areas developed and in use

- Large areas of laboratory medicine, pathology, molecular and genomic testing
- "Functioning" together with SNOMED CT Functioning project and Nursing CRG/SIG
- Vital signs
- ...and smaller scale experiments in many areas

## Observables model as of today

- All-in-all 20 attributes used to define Observable entities
- Model is stable, but application to new domains requires re-evaluation and changes are made to accommodate for new use cases
- Four classes of Observables:
  - Quality observable (includes quantitative!)
  - Process observable
  - Function observable
  - Disposition observable

## Quality Observables model principles LOINC: 17856-6 Hemoglobin A1c/ Hemoglobin.total [Mass fraction] in Blood by HPLC(Observable entity)

WHAT MEASURED?

Blood sample

**FEATURE** 

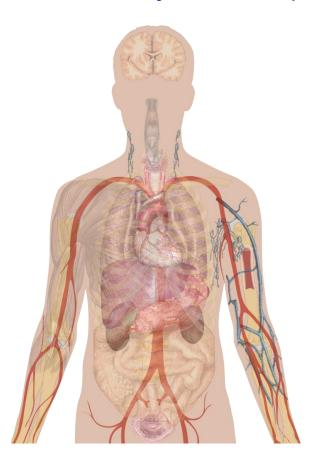
Glycosylated hemoglobin

**RELATIVE TO** 

Total hemoglobin

**PROPERTY** 

Mass fraction



**HOW** 

**HPLC** 

WHEN?

Single point in time

SCALE

Quantitative

Quality Observables model principles NPU: 27300 B-Hæmoglobin beta kæde(B)—N-(1-deoxyfructos-1-yl)hæmoglobin beta kæde; stoffr. = ? mmol/mole

WHAT MEASURED?

Blood sample

**FEATURE** 

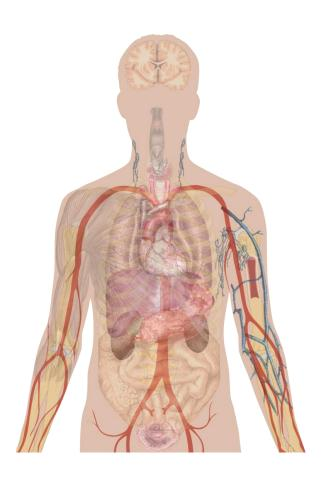
Glycated hemoglobin

**RELATIVE TO** 

Total hemoglobin

**PROPERTY** 

Substance fraction



**HOW** 

**HPLC** 

WHEN?

Single point in time

SCALE

Quantitative

## Process Observables model principles LOINC: 9279-1 Respiratory rate (Observable entity)

## PROCESS OUTPUT?

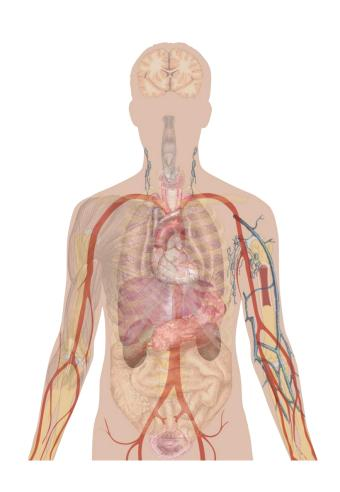
Ventilatory cycle

**PROCESS** 

Inspiratory process

**PROPERTY** 

Number rate



WHEN?

Single point in time

**SCALE** 

Quantitative

Disposition Observables model principles LOINC: 12-5 Amikacin [Susceptibility] of bacterium by Minimum inhibitory concentration (Observable entity)

WHAT MEASURED?

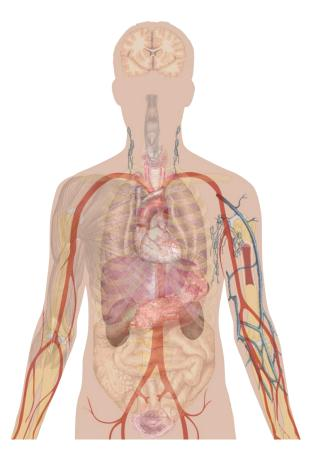
**Bacterium** 

**PROPERTY** 

Susceptibility

**TOWARDS** 

Product containing Amikacin



**HOW** 

**MIC** 

WHEN?

Single point in time

**SCALE** 

Ordinal or Quantitative

### Observables model principles

WHAT HOW

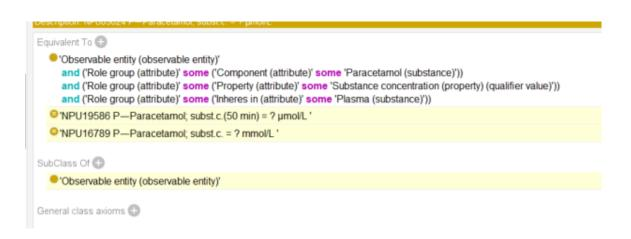
- Procedure information is needed for interpretation of value
- Multiple ways (observation procedures) of observing the same (or sufficiently similar) "thing" lead to different types of results
- New methods of observation will evolve over time

## Defining LOINC and NPU using SNOMED CT concept model

- Mapping of LOINC parts done by SNOMED International in collaboration with LOINC; published as refset
- IFCC-IUPAC NPU Terminology
  - NPU = Nomenclature Properties and Units
- A selection of common NPU terms were defined with the SNOMED CT concept model in a PoC IUPAC project 2015-2016
- Modelling made by subgroup of the NPU Scientific Committee

### Defining LOINC and NPU through SNOMED CT

- NPU03024 P—Paracetamol; subst.c. = ? µmol/L
- NPU01710 U—Codeine; arb.c.(proc.) = ?
- NPU54368 Syst—Amikacin; threshold mass c. = ? mg/L



### Interoperation ...have a White

#### Query (class expression)

'Observable entity (observable entity)'

and ('Role group (attribute)' some ('Component (attribute)' some 'Leukocyte (cell)'))

and ('Role group (attribute)' some ('Inheres in (attribute)' some 'Blood (substance)'))

Execute Add to ontology

#### Query results

Subclasses (39 of 40)

- B lymphocytes [#/volume] in Blood (LOINC:11130-2)
- Band form neutrophils [Presence] in Blood by Automated count (LOINC:34524-9)
- Eosinophils [Presence] in Blood by Wright stain (LOINC:32173-7).
- Granulocytes [#/volume] in Blood (LOINC:30394-1)
- Granulocytes [#/volume] in Blood by Automated count (LOINC:20482-6)
- Granulocytes [#/volume] in Blood by Manual count (LOINC:51588-2)
- Granulocytes/100 leukocytes in Blood (LOINC:30395-8)
- Granulocytes/100 leukocytes in Blood by Automated count (LOINC:19023-1)
- Heterophils/100 leukocytes in Blood (LOINC:30157-2)
- Histiocytes [Presence] in Blood by Light microscopy (LOINC:44721-9).
- Large granular lymphocytes [#/volume] in Blood (LOINC:35082-7).
- Large granular lymphocytes [Presence] in Blood (LOINC:59808-6).
- Large granular lymphocytes/100 leukocytes in Blood (LOINC:30420-4)
- Large granular lymphocytes/100 leukocytes in Blood by Flow cytometry (FC) (LOINC:60439-7)
- Large granular lymphocytes/100 leukocytes in Blood by Manual count (LOINC:11275-5)
- Metamyelocytes [Presence] in Blood (LOINC:40651-2).
- Metamyelocytes.neutrophilic/100 leukocytes in Blood by Manual count (LOINC:74428-4)
- Mononuclear cells atypical [#/volume] in Blood by Manual count (LOINC:40548-0)
- Mononuclear cells atypical/100 leukocytes in Blood by Manual count (LOINC:69003-2)
- Myelocytes.eosinophilic/100 leukocytes in Blood by Manual count (LOINC:74427-6)
- Myelocytes.neutrophilic/100 leukocytes in Blood by Manual count (LOINC:74425-0)
- NPU02593 B—Leukocytes; num.c. = ? × 10<sup>9</sup>/L
- NPU02636 B—Lymphocytes; num.c. = ? x 10<sup>9</sup>/L
- NPU02840 B—Monocytes; num.c. = ? x 10<sup>9</sup>/L.
- NPU03974 B—Promyelocytes; num.c. = ? × 10<sup>9</sup>/L
- NPU03976 B—Myelocytes; num.c. = ? x 10<sup>9</sup>/L.
- NPU03978 B—Metamyelocytes; num.c. = ? x 10<sup>9</sup>/L
- NPU04708 B—Plasmocytes; num.c. = ? x 10<sup>9</sup>/L
- Neutrophils.hypogranulated [Presence] in Blood by Light microscopy (LOINC:40654-6)
- Plasma cells immature [#/volume] in Blood (LOINC:58355-9)
- Prolymphocytes [#/volume] in Blood (LOINC:30464-2)

## ...taking

#### Query (class expression)

'Observable entity (observable entity)'

nterope and ('Role group (attribute)' some ('Component (attribute)' some 'Immunosuppressant (substance)'))

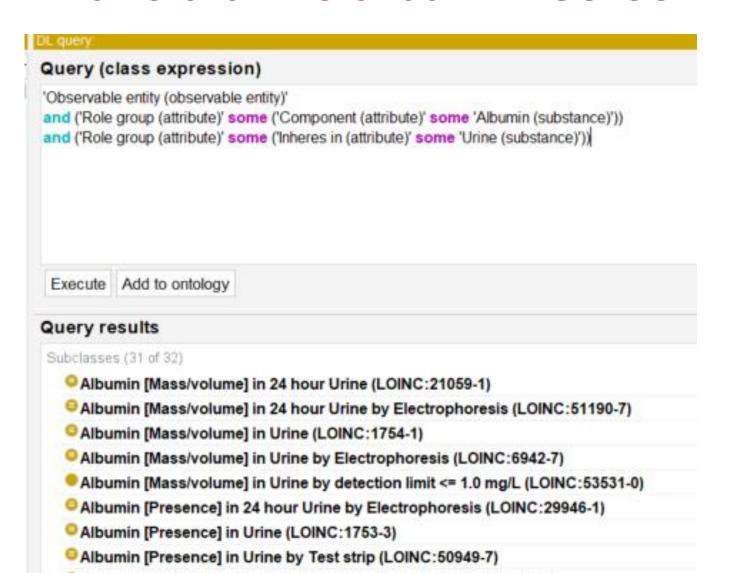
Execute Add to ontology

#### Query results

Subclasses (30 of 31)

- Azathioprine [Mass/volume] in Serum or Plasma (LOINC:16419-4)
- Azathioprine [Presence] in Serum or Plasma (LOINC:43924-0)
- Cyclosporine [Mass/volume] in Blood (LOINC:3520-4)
- Cyclosporine [Mass/volume] in Blood --trough (LOINC:53828-0)
- Cyclosporine [Mass/volume] in Body fluid (LOINC:17807-9)
- Cyclosporine [Mass/volume] in Dried blood spot (LOINC:80561-4)
- Cyclosporine [Mass/volume] in Plasma (LOINC:16703-1)
- Cyclosporine [Mass/volume] in Serum (LOINC:3521-2)
- Cyclosporine [Moles/volume] in Serum (LOINC:15103-5)
- Everolimus [Mass/volume] in Blood (LOINC:50544-6)
- Everolimus [Mass/volume] in Dried blood spot (LOINC:80529-1)
- Everolimus [Mass/volume] in Plasma --trough (LOINC:72671-1)
- Infliximab [Mass/volume] in Serum or Plasma (LOINC:39803-2)
- Mycophenolate [Mass/volume] in Serum or Plasma (LOINC:23905-3)
- Mycophenolate [Mass/volume] in Serum or Plasma --trough (LOINC:72667-9)
- Mycophenolate [Moles/volume] in Serum or Plasma (LOINC:70211-8)
- NPU19725 B—Ciclosporin; mass c. = ? μg/L.
- NPU19862 P—Mycophenolate: mass c. = ? mg/L.
- NPU19909 B—Sirolimus; mass c. = ? µg/L
- NPU19912 B—Tacrolimus; mass c. = ? µg/L
- NPU21707 B—Everolimus, mass c. = ? μg/L
- OKT3 [Mass/volume] in Serum or Plasma (LOINC:14187-9)

## Interoperation Use Case ....have a urine albumin screen?





## Interoperation Use Case ...have a glycohemoglobin check?

### DL query Query (class expression) 'Observable entity (observable entity)' and ('Role group (attribute)' some ('Component (attribute)' some 'Glycosylated hemoglobin (substance)')) and ('Role group (attribute)' some ('Relative to (attribute)' some 'Hemoglobin (substance)')) and ('Role group (attribute)' some ('Inheres in (attribute)' some 'Blood (substance)')) Execute Add to ontology Query results Subclasses (6 of 7) Hemoglobin A1c / Hemoglobin total [Substance fraction] in blood by IFCC technique (NPU27300) Hemoglobin A1c/Hemoglobin total [Ratio] in Blood by unspecified method (LOINC grouper) Hemoglobin A1c/Hemoglobin.total [Mass fraction] in Blood by Electrophoresis (LOINC:4549-2). Hemoglobin A1c/Hemoglobin.total [Mass fraction] in Blood by HPLC (LOINC:17856-6) Hemoglobin A1c/Hemoglobin.total [Mass fraction] in Blood by calculation (LOINC:17855-8).

Hemoglobin A1c/Hemoglobin.total [Mass fraction] in Blood by unspecified technique (LOINC:4548-4).

### QUESTIONS?

Daniel Karlsson daniel.karlsson@socialstyrelsen.se James Campbell campbell@unmc.edu



