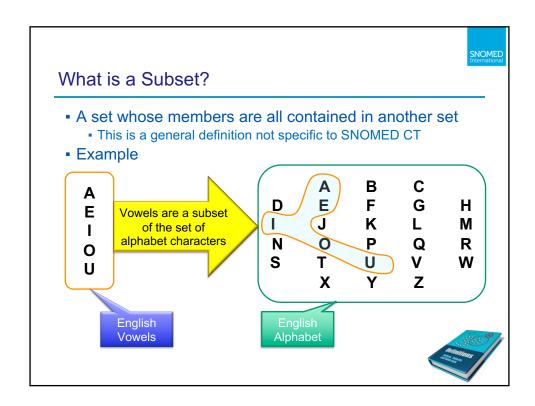


Overview

- Part 1. Introduction to subsets and reference sets
 - Subsets, value sets and reference sets
 - Meeting subset requirements with reference sets
 - Enhancing subsets with reference sets
- Part 2. Subset creation principles
 - Purpose
 - Principles
 - Context
 - Consistency
 - Check-it-again
 - Demo









What is a Value Set?

- A set of concept representations used to represent values in a particular data item
 - This definition is not specific to SNOMED CT
 - May include codes from different code systems, coded refinements or predefined text strings
- Example
 - A specification for a problem list might define a single value-set including:
 - SNOMED CT disorder concepts
 - SNOMED CT expressions that are subtypes of disorder
 - ICD-10 classification codes representing diseases

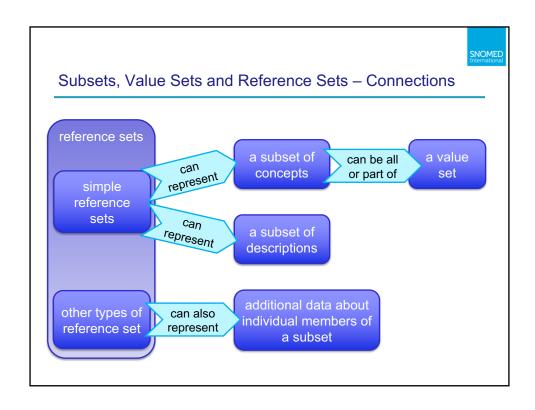


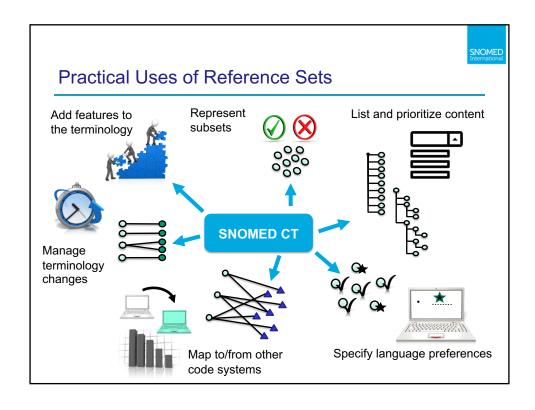
SNOMED

What is a Reference Set?

- A standard SNOMED CT release file format
- A set of references to SNOMED CT components
- A way to add optional data to referenced components

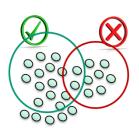
id effectiveTime	Identification and versioning and modularization information
active	
moduleld	
refsetId	An identifier of the reference set
referencedComponentId	An identifier of a referenced component
<attribute-1 attribute-n=""></attribute-1>	Optional additional data items to meet specific requirements







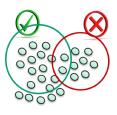
Meeting Subset Requirements with Reference Sets

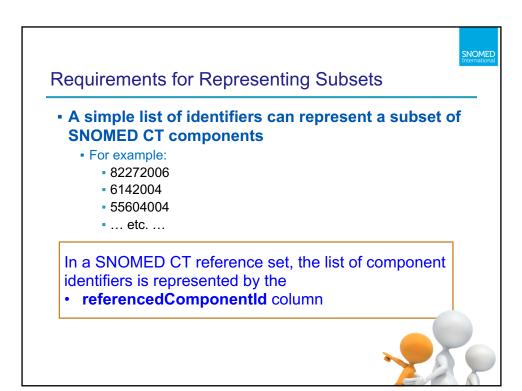


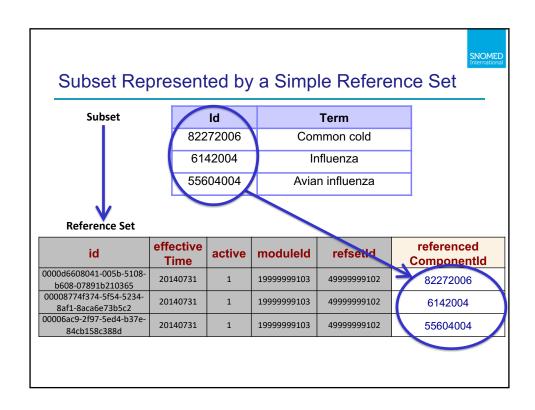
SNOMED Internationa

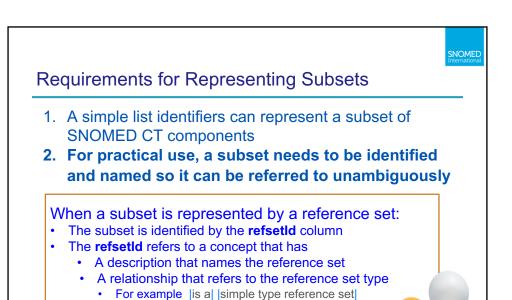
Practical Requirements for Subsets

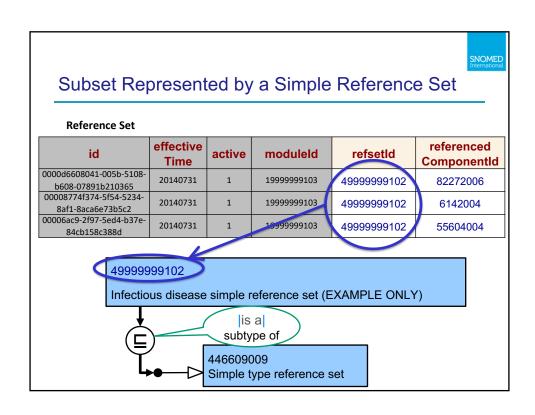
- Searches and data entry
 - Restricting searches to a set of concepts or descriptions
 - Specifying descriptions to appear in a list of options
 - Constraining data entry to a specified set of concepts
- Information model and communications
 - Specifying value sets for particular data items
- Data retrieval and analysis
 - Specifying query criteria
- Other uses
 - Subsets can be used for any purpose that requires selective inclusion or exclusion of specified sets of components











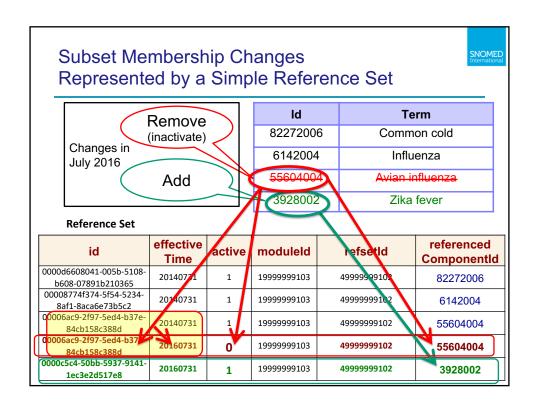


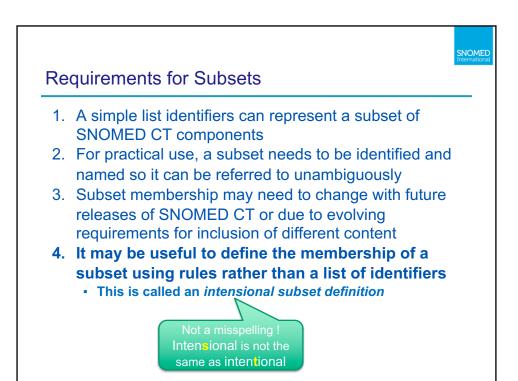
Requirements for Representing Subsets

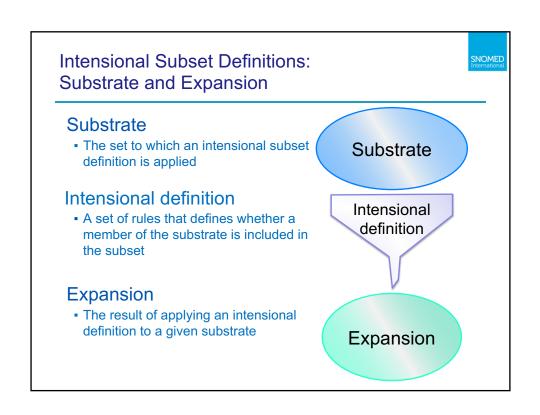
- A simple list identifiers can represent a subset of SNOMED CT components
- 2. For practical use, a subset needs to be identified and named so it can be referred to unambiguously
- 3. Subset membership may need to change with future releases of SNOMED CT or due to evolving requirements for inclusion of different content

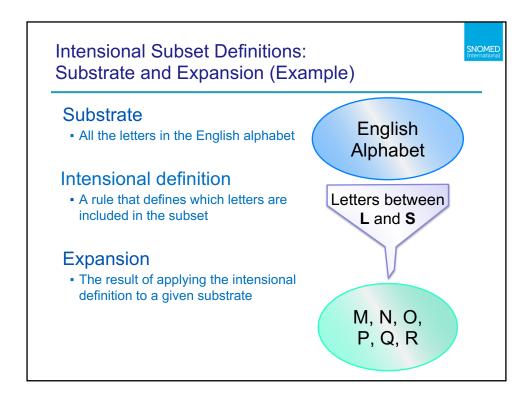
When a subset is represented by a reference set:

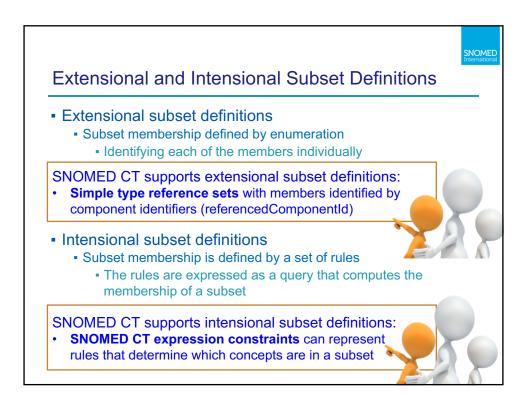
- The standard SNOMED CT approach to versioning and modularization allows full tracking of changes.
- · This uses the following columns
 - · id, effectiveTime, active, moduleId

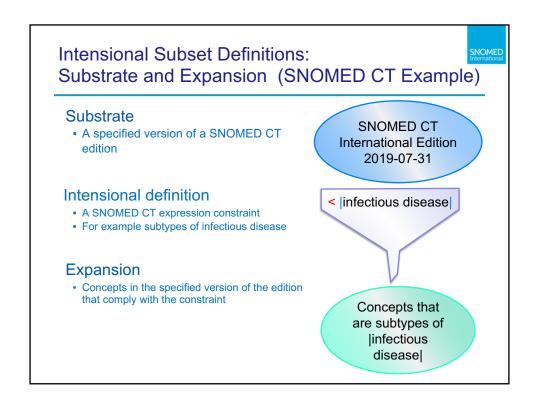
















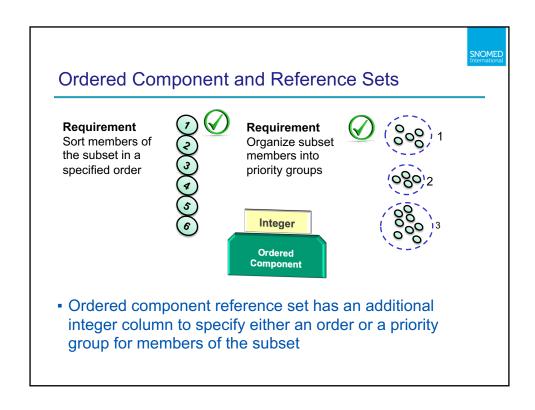
Requirements for Ordered Lists

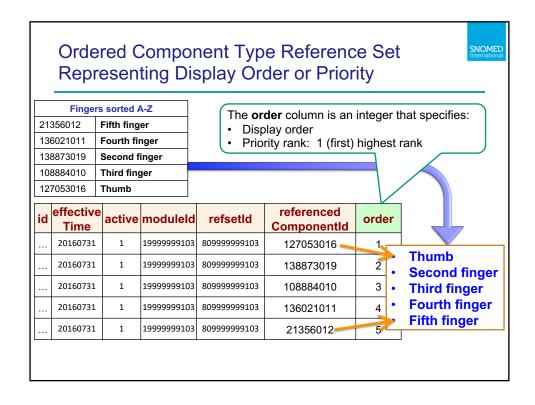
- Requirements for ordered lists of descriptions
 - Presenting terms in an order that is rational or helpful for a particular purpose in user interface controls including:
 - Simple lists
 - Drop down lists
 - Popup menus
- Requirements for ordered lists of concepts
 - Presenting concepts in an order that is rational or helpful for a particular purpose irrespective of the term displayed Examples
 - Body parts that have a natural order
 - Fingers, cranial nerves and vertebrae
 - Enumerated values
 - · Mild, moderate, severe



Requirements for Prioritization

- Prioritization is similar to order but multiple components may have the same rank
- Requirements for prioritization of concepts
 - Making it easier to find concepts that are most commonly used in a particular specialty, department or data entry scenario
 - Highlighting concepts that are preferred options for a particular purpose without preventing access to a wider selection of concepts
- Priorities may be implemented in various ways
 - Highlight high priority items
 - Only show prioritized items initially with a display more option

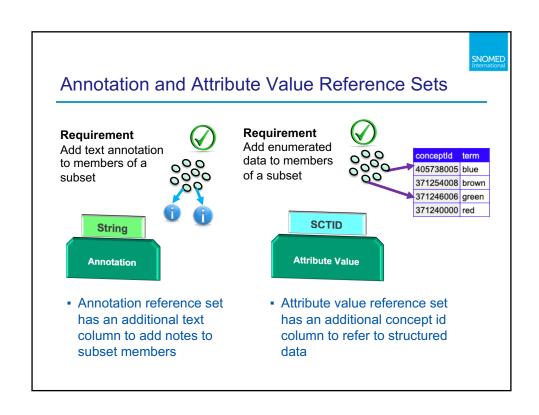


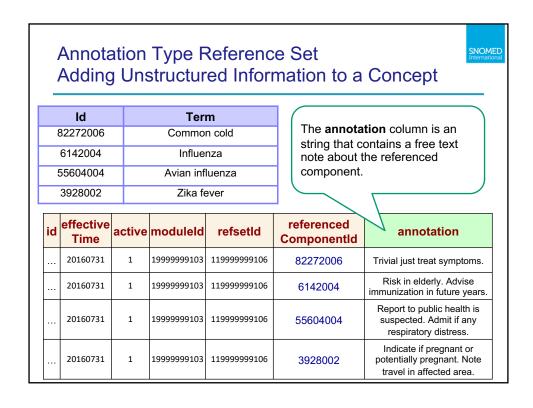


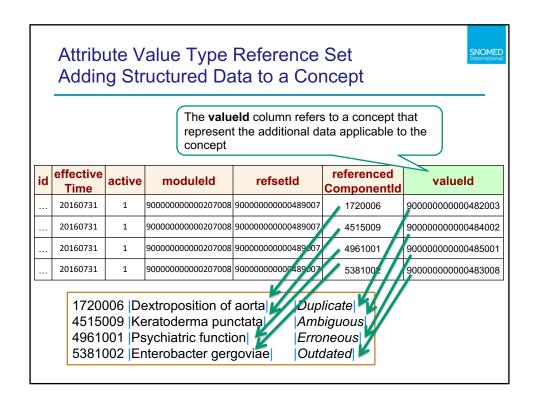
Requirements for Adding Information to a Referenced Component

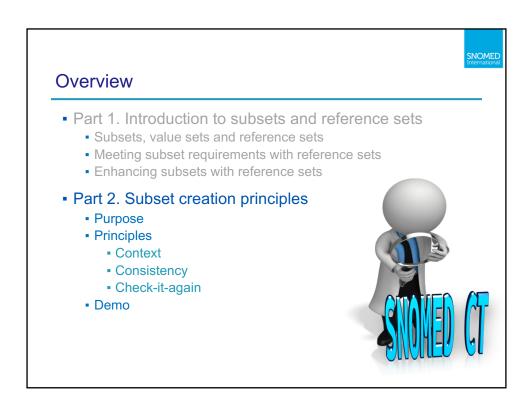


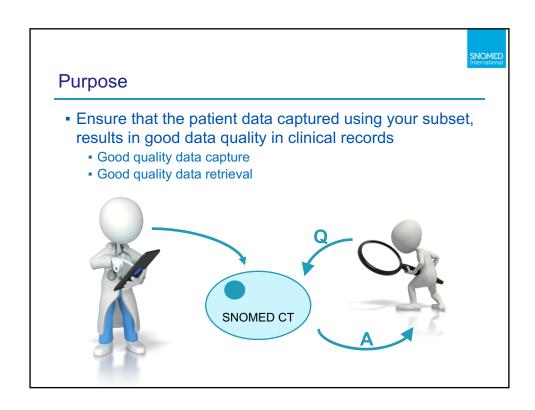
- Displaying a textual note or comment about a listed or selected concept
 - For example, a guidance note on requesting a particular procedure or service
- Marking descriptions with indications of whether the terms they contain are acceptable or preferred in a specified language or dialects
 - For example, distinguishing term usage between different languages, dialects, local or specialty groups
- Marking particular concepts with specific values to provide processable and/or displayable information
 - For example, marking inactive concepts with indicators of the reasons for inactivating them

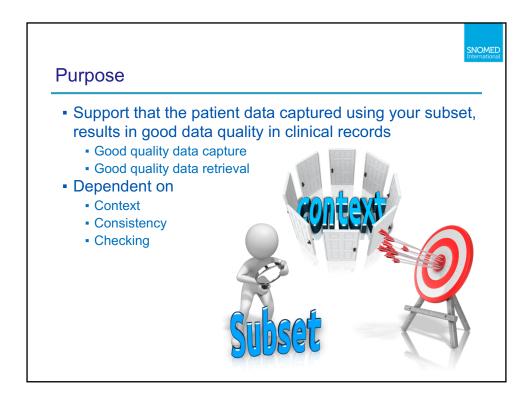










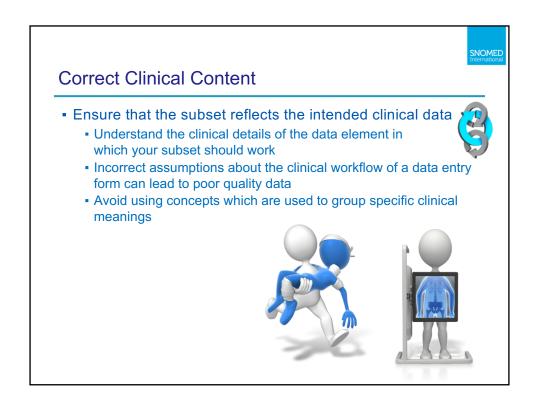


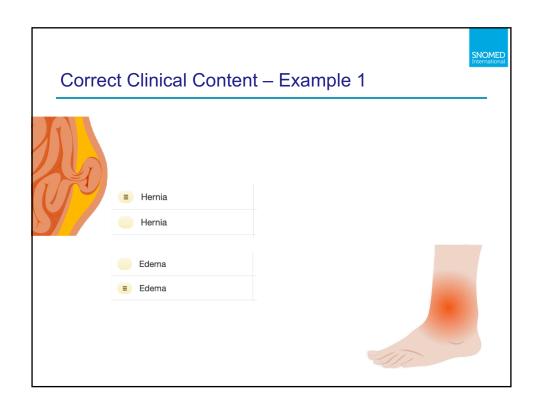
Context Principles

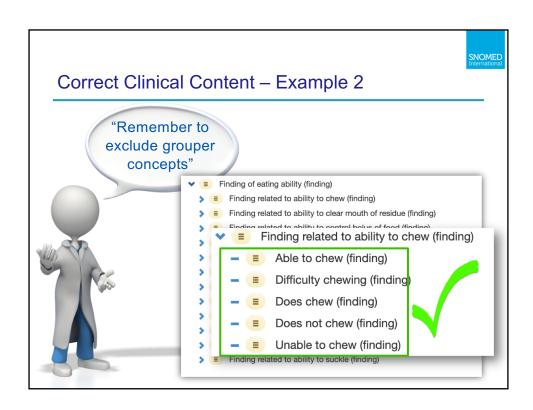


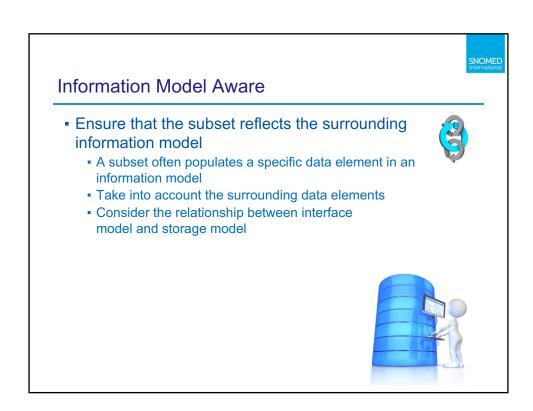


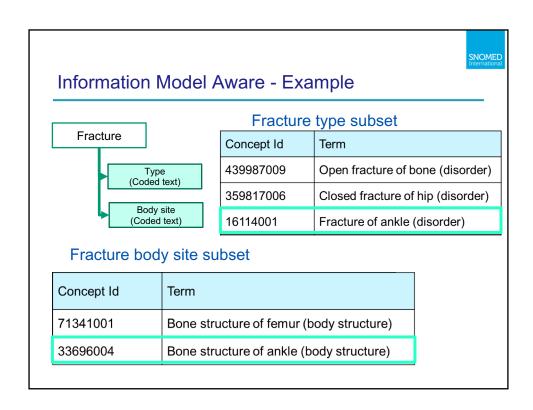
- Ensure that the subset reflects the intended clinical data
- Ensure that the subset reflects the surrounding information model
- Choose a strategy for when no concept is available

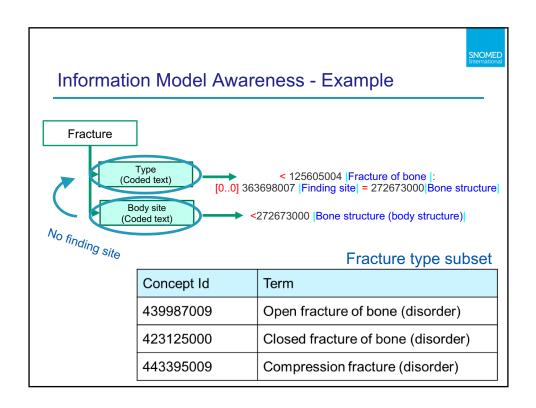


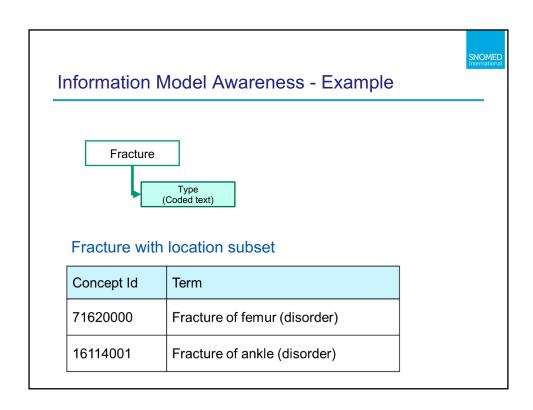


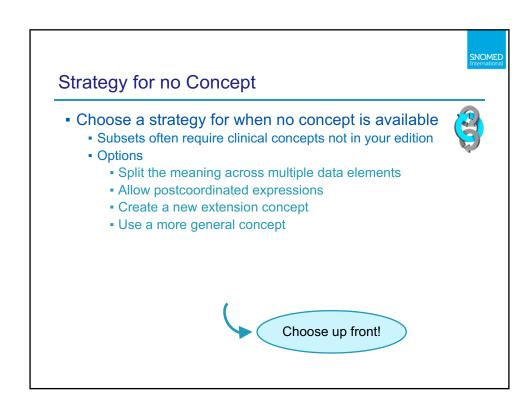














Strategy for no Concept - Example

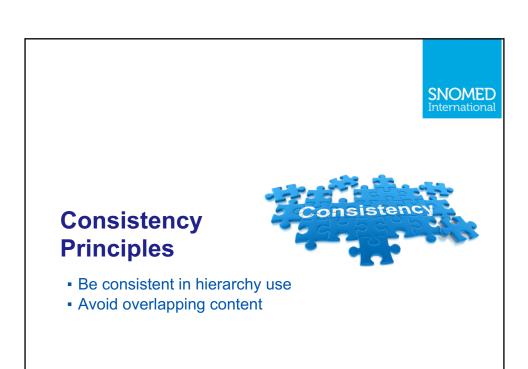
Body weight in the morning

- 1. Split the meaning across multiple data elements
 - Observation: coded text, 27113001 |Body weight|
 - Time frame: coded text, 73775008 | Morning |
- 2. Allow postcoordinated expressions

27113001 |Body weight|:370134009 |Time aspect |= 73775008 |Morning|

- 3. Create a new extension concept
 - xxxx |Body weight in morning|
- 4. Use a more general concept:
 - 27113001 |Body weight|





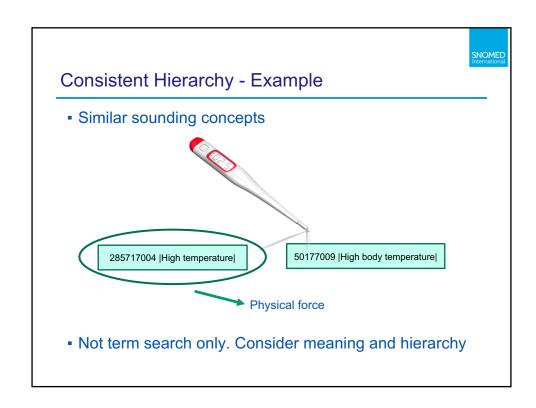
Consistent Hierarchy

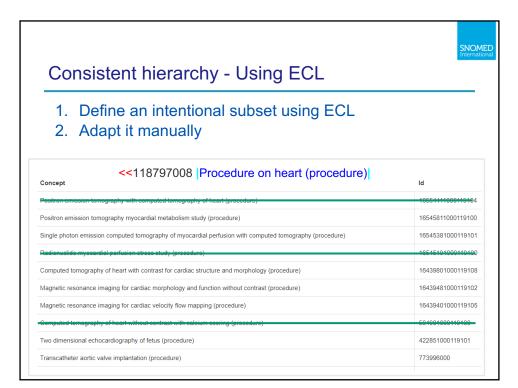


- Be consistent in hierarchy use
- Typically include concepts from only one hierarchy
 - E.g. Cardiology diagnoses and cardiology procedures are both in a cardiology patient journal, but mixing is uncommon
- Exceptions do exist
 - E.g. Reason for admission subset



Concept Id	Term
233604007	Pneumonia (disorder)
86591008	Fall from ladder (event)
177141003	Elective cesarean section (procedure)

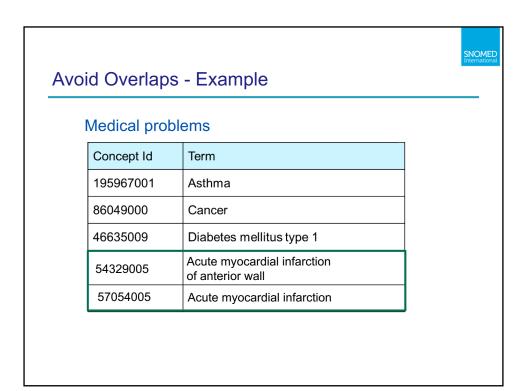




Avoid Overlaps

- Difficult for user to select between overlapping concepts
 - Leads to inconsistent selections by different users
 - This can lead to poor data quality
- Overlapping meaning can be caused by
 - Including both a subtype and supertype concept
 - Including two concepts with a common ancestor that represent two different aspects of the same idea
- Sometimes it may be appropriate to include both a subtype and a supertype
 - Consideration should be given to make it clear to the users which one to chose in different situations





Avoid Overlaps - Example

 Two concepts with a common ancestor represent two different aspects of the same idea

Pain subset

Concept Id	Name
25064002	Headache (finding)
247373008	Ankle pain (finding)
274663001	Acute pain (finding)
55145008	Stabbing pain (finding)



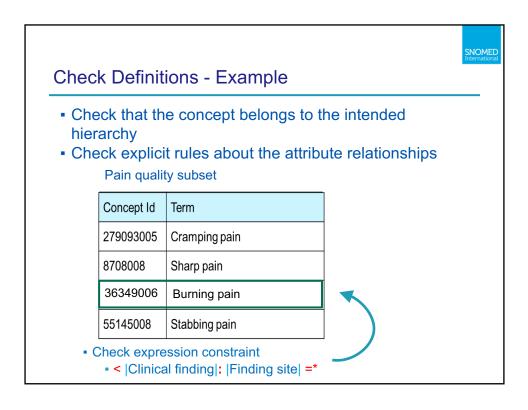
 Only subtypes of pain, but each concept in the subset refers to different characteristics of the pain

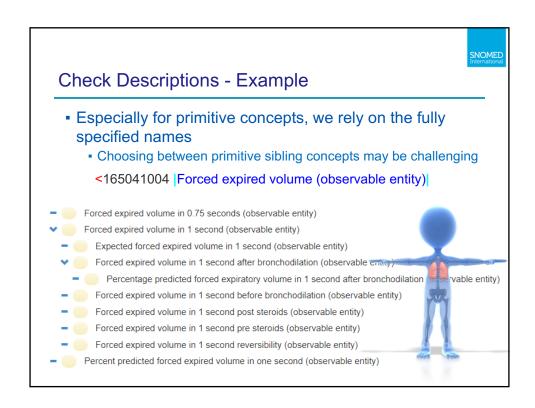


Inclusions and Exclusions

- Check inclusions and exclusions
 - Check inclusions
 - Logical definitions and descriptions
 - Display terms should be valid synonyms
 - Check exclusions
 - Concepts missing from the subset







Avoid Mistakes



- Avoid careless mistakes
 - Many subset design processes are still to some degree manual
 - They are prone to human mistakes
 - Careless mistake examples
 - Concept goes into the wrong subset
 - Digit goes missing
 - Inactive concept
 - Do not assume that this will never happen to you

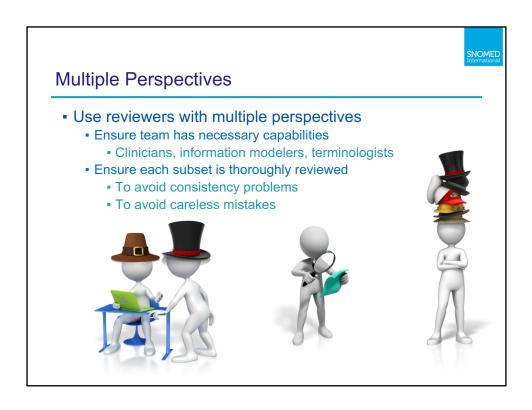


SNOMED Internationa

Avoiding Mistakes - Solutions

- Create automatic tests
 - Check concept ids in your subset are active
 - Check each concept's fully specified name and preferred term
- SNOMED-specific subset development tool
 - Speed up the process of finding appropriate concepts
 - Avoid copy-paste errors
 - Use existing subsets or ECL as starting point
 - Browse for additional concepts
 - Validation checks and review processes







Tutorial: Developing Subsets and Reference Sets



Demonstration

- SNOMED International Refset Management Tool
 - http://snomed.org/tools
 - https://refset.ihtsdotools.org
- Refset Management Tool
 - Enables the management & creation of reference sets against the International Edition of SNOMED CT and Member extensions
 - Provide a directory of existing reference sets that can be searched and downloaded to be used by others



SNOMED nternational

Extensional Refset Example

Rare Diseases concepts

7199000, 9014002, 13213009, 16631009, 22053006, 23238000, 24700007, 30188007, 31323000, 44785005, 51615001, 58606001, 62067003, 63702009, 65389002, 65880007, 74911008, 75053002, 76670001, 77128003, 80651009, 82275008, 86044005, 128241005, 190794006, 195353004, 230418006, 230791000, 234542004, 236403004, 239928004, 252246005, 387732009, 387759001, 396338004, 410795001, 417357006, 423590009, 699310000, 716997004

Concept to add

190905008 | Cystic fibrosis (disorder) |

