# Debates in allergy medicine: food intolerance does not exist

• Sten DreborgEmail authorView ORCID ID profile

World Allergy Organization Journal20158:88 https://doi.org/10.1186/s40413-015-0088-6 © Dreborg. 2015 **Received:** 30 July 2015 **Accepted:** 25 November 2015 **Published:** 14 December 2015

Abstract

## Background

The term "intolerance" is not mentioned in the World Allergy Organization (WAO) document on allergy nomenclature. "Intolerance" has been used to describe some non-immunological diseases. However, pediatric gastroenterologists mix allergy and intolerance, e.g. by using the term "cow's milk protein allergy/intolerance (CMPA/I)", lumping together all types of mechanisms for not tolerating cow's milk. The basis for this mix is the fact that double-blind oral food challenges are time-consuming and expensive. Therefore, cow's milk exclusion and reintroduction is proposed to be used in primary care for the diagnosis of CMPA in children with common gastrointestinal (GI) problems such as colic and constipation. This may lead to a widespread use of hypoallergenic formulas in children without proven CMPA. In lay language, *intolerance* describes "not tolerating".

## Objective

To discuss the reasons why the term "intolerance" should not be used in the area of allergy.

#### Results

Presently, *intolerance* is not part of the allergy nomenclature. It is used by lay persons to describe "not tolerating". Pediatricians use *intolerance* to describe non-immunological hypersensitivity such as lactose intolerance which is acceptable. However, using the mixed term CMPA/I describing a variety of gastrointestinal symptoms in children, should be avoided. The WAO Nomenclature does not clearly distinguish between non-IgE-mediated allergy and non-allergic hypersensitivity.

# Conclusion

The term "intolerance" should not be used within the area of allergy. *Intolerance* should be better defined and the term restricted to some non-immunological/non-allergic diseases and not mixed with allergy, e.g. by using the term CMPA/I. A revision of the WAO nomenclature is proposed.

# Keywords

Nomenclature Immunologically mediated hypersensitivity Allergy Nonimmunologic hypersensitivity Non-allergic hypersensitivity Intolerance IgE sensitization Non-IgE-mediated allergy IgE-mediated allergy Cell mediated allergy

# Background

When asked to write the "con" paper for the Journal entitled "Food intolerance does not exist", I felt it was a rather simple task. According to the World Allergy Organization (WAO) agreement on allergen nomenclature [1], intolerance does not exist. The nomenclature agreement is based on mechanisms. Hypersensitivity is either non-immunological or immunological, i.e. allergy. Allergy can be either IgE-mediated or due to other mechanisms. The WAO document does not go into detail and leaves out subdivision of non-allergic hypersensitivity. The nomenclature agreed upon seems straightforward and non-controversial. The basic principle is illustrated in Fig.  $\underline{1}$ .

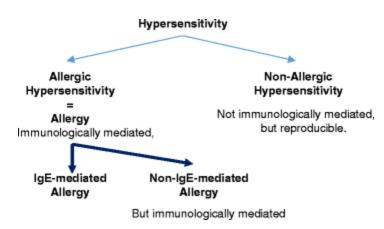


Fig. 1 The principle of the EAACI/WAO nomenclature. (Original work of the author)

## Conclusion

Intolerance does not exist.

However, despite the fact that allergists do not use intolerance to describe allergy or allergic diseases, the word intolerance is used by gastroenterologists and lay persons, which should be discussed in this context.

#### Cow's milk protein allergy/intolerance, CMPA/I

In 2012 Vandenplas [2] stated: "The old term 'intolerance' gives rise to confusion. To avoid this, 'intolerance' is proposed to be restricted to the incapacity to fully digest carbohydrates, mainly disaccharides, of which lactose is the most important one." If restricted to lactose, fructose, sucrose etc., the term "intolerance" can be acceptable, since it does not describe allergic or immunologic hypersensitivity conditions, and implies there is no immunological, i.e. allergic, mechanism involved.

Furthermore, Vandenplas states: "A cow's milk challenge is the gold standard for the diagnosis of CMPA but does not provide proof that the immune system is involved" [3, 4]. That is correct. However, for the diagnosis of an allergic condition an immunological mechanism must cause the reaction, either IgE-mediated or by other less well-known mechanisms that cannot be diagnosed by any simple diagnostic tool.

The next step in the argumentation has been to lump together cow's milk protein allergy (CMPA) and cow's milk protein intolerance (CMPI) to CMPA/I, i.e. to mix allergic and non-allergic reactions. During the "Fifth European pediatric motility meeting", Vandenplas et al. [4] wrote under "Gastrointestinal Manifestation of Cow's Milk Protein Allergy or Intolerance and Gastrointestinal Motility": "The overlap between gastrointestinal manifestations of cow's milk protein allergy or intolerance (CMPA/I) and frequent (functional) gastrointestinal complaints such as gastro-esophageal reflux (disease) (GER(D)) and constipation are a topic of debate since many years. The debate is the logic consequence of the fact that objective diagnostic criteria for each of the entities are missing. Since not one sign or symptom is specific for CMPA or CMPI, and since the same is valid for GER(D) and constipation, and since all conditions are relatively frequent, it is a given fact that some of the allergic infants will present with reflux and/or constipation and that some of the infants with reflux or constipation will have CMPA/I." This is not acceptable. Allergy may not be used unless an immunologic mechanism is proven or highly probable. In cases where there is no immunological mechanism, the term "allergy" may not be used. The goal must be to differ, as far as possible, between immunological, i.e. allergic and non-immunological mechanisms.

Vandenplas et al. continue: "If the reintroduction of CMP causes relapse of symptoms, the diagnosis seems established, since a challenge-test is considered as the golden standard diagnostic test. Although false positive diagnostic testing (specific IgE, skin prick test, patch test) does occur, the diagnosis of CMPA is 'likely' if patients present with suggestive symptoms and (one of) these tests show positive results. But, sensitization with CMP can also lead to non-IgE dependent reactions. Some symptoms are more frequently linked to non-IgE mediated allergy".... "In daily routine, there is no diagnostic testing for non-IgE-mediated allergic reactions". This statement allows for the possibility of unrestricted use of CM avoidance, i.e. use of hypoallergenic formulas, in infants with common non-specific complaints. This is not evidence based.

The conclusions by Vandenplas seem to be: Oral provocations are difficult to perform in general practice and do not indicate mechanism, i.e. IgE-mediated

allergy, non-IgE-mediated allergy or non-allergic hypersensitivity. Therefore, these diagnoses are lumped together under CMPA/I.

Allergen specific IgE tests indicate sensitization not allergic disease. To prove CMPA, a history of immediate reaction to CMP should be supported by an oral provocation, unless clear severe allergic symptoms appeared in close connection with food intake. Then, with a suggestive clinical history, atopic sensitization, and a supervised oral provocation test, the infant has been proven to have an atopic/IgE mediated CMPA. With any of the common symptoms, but without IgE sensitization, the infant does not have IgEmediated allergy to CMP. Then two possibilities remain; non-IgE-mediated allergic CMPA and non-allergic CMP hypersensitivity. To differentiate between these conditions is often not easy. There are no simple diagnostic methods diagnosing non-IgE-mediated allergy. According to Vandenplas et al. [4] symptoms common in infants (Table 1) may indicate CMPA/I. Since performing oral challenges is claimed to be difficult, Vandenplas introduced a scoring system [5], Table 2, as a basis for an algorithm [6] to be used in general practice or by practicing pediatricians based on the degree of common gastrointestinal symptoms, atopic eczema and some respiratory symptoms.

#### Table 1

Therapeutic area	Symptoms
Gastrointestinal	
	Frequent regurgitation
	Vomiting
	Diarrhea
	Constipation <sup>a</sup>
	Blood in stool without failure to thrive
Dermatological	
	Atopic dermatitis
	Swelling of lips or eye lids

Most frequent symptoms of mild to moderate CMPA according to [4]

Therapeutic area	Symptoms
	Urticaria unrelated to acute infections, drug intake, or other causes
Respiratory	
	Runny nose
	Recurrent otitis media
	Chronic cough
	Broncho-constriction unrelated to infection
General	
	Persistent distress
	Colic ( $\geq$ 3 h/day wailing/irritable) over a period of >3 weeks

Infants with CMPA in general show one or more of the listed symptoms

CMPA cow's milk protein allergy

<sup>a</sup>Compare type of stool in Table <u>2</u>, my remark

#### Table 2

Symptom-based score according to Vandenplas et al. [5]

Symptom	Score		
		0: 1 h/day	
		1: 1–1.5 h/day	
		2: 1.5–2 h/day	
Crying	0– 6	3: 2–3 h/day	
	0	4: 3–4 h/day	
		5: 4–5 h/day	
		6: >5 h/day	
		0: 0–2 episodes/day	
Regurgitation	0– 6	1: $\geq$ 3 to $\leq$ 5 of small volume	
		2: >5 episodes of >1 coffee spoon	

Symptom	Scor	ore				
		3: >5 episodes of $\pm$ half of the feedings in < half of the feedings				
		4: continuous regurgitations of small volumes > 30 min after each fee				
		5: regurgitation of half to complete volume of a feeding in at least half feedings				
		6: regurgitation of the complete volume after each feeding				
	0– 6	4: type 1 and 2 (hard stools) <sup>a</sup>				
		0: type 3 and 4 (normal stools)				
Stools (according to Bristol scale)		2: type 5 (soft stool)				
searcy		4: type 6 (liquid stool, if unrelated to infection)				
		6: type 7 (watery stools)				
	0– 6	Atopic eczema				
		Head-neck-trunk		Arms-hands-legs-feet		
		Absent	0	0		
Dermatological symptoms		Mild	1	1		
		Moderate	2	2		
		Severe	3	3		
	0– 6	Urticaria (no: 0/yes: 6)				
	0– 3	0: no respiratory symptoms				
		1: slight symptom				
Respiratory symptoms		2: mild symptoms				
		3: severe symptoms				

<sup>•</sup>Compare constipation in Table <u>2</u>, my remark

(Permission received from John Wiley & Sons, Ltd.)

The problems are

- Symptoms in the scoring system [5], possibly indicating CMPA/CMPI, include symptoms exhibited by the majority of infants. In the majority of cases, these symptoms are not based on an immunologic mechanism, Table 1 [4]. However, since proper Double Blind Placebo Controlled Food Challenge (DBPCFC) in infants with colic or constipation have not been published so far, the scientific proof for the presence of any CMPA/I in infants with such symptoms is lacking.
- Non-IgE-mediated allergy and non-allergic hypersensitivity are lumped together.
- Reintroduction [4] of cow's milk at home without supervision and retrospective evaluation by a general practitioner or general pediatrician is considered equal to oral provocation supervised by a specialized team, naming it oral provocation, the gold standard.

According to the argumentation by Vandenplas et al., any gastro-intestinal symptom may be caused by non-IgE-mediated CMPA/"intolerance" (CMPA/I), e.g. colic and constipation, Table <u>1</u>. This type of argumentation is the impetus for the widespread use of non-specific criteria for the diagnosis of "CMPA/I" in primary care. In a web-based survey among practicing pediatricians in Europe [7], "the prevalence of infants presenting with CMA was 47 % as perceived by general pediatricians. Eczema, vomiting, diarrhea, rashes/hives, blood in stools and a symptom duration of more than 1 week were features associated with CMA. Only 21 % of the doctors performed diagnostic allergy tests including cow's milk-specific serum IgE or skin prick test. Sixty seven percent of the responding general pediatricians indicated clinical signs alone or an empirical trial of a replacement formula were sufficient for diagnosis" [7]. A hypoallergenic CM formula was the most commonly used elimination diet. However, 20 % of practicing pediatricians used amino acid based formulas in these children. This non-evidence-based clinical decision may generate anxiety among parents, unnecessary elimination diets, disabling diagnoses, and unnecessary expenses to parents and even the society, in some countries.

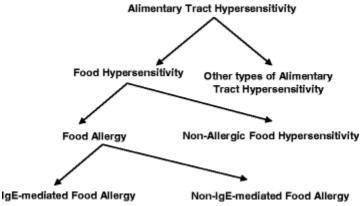
Fortunately, the European Society of Pediatric Gastroenterology Hepatology and Nutrition (ESPGHAN) position paper [8] on the management of CMPA does not use the confusing term CMPA/I.

#### The present nomenclature

When preparing this article, I read the nomenclature papers by EAACI [9] and WAO [1] once again, concentrating on gastrointestinal problems, which is most often part of the "intolerance" discussion. I did not find any "intolerance" in these documents.

However, in the EAACI position paper [9], it is proposed that "an adverse reaction to food should be called *food hypersensitivity* …. When immunologic mechanisms have been demonstrated, the appropriate term is *food allergy*, and, if the role of IgE is highlighted, the term is *IgE-mediated food allergy*". So far, correct. However, the authors continue, "All other reactions, previously sometimes referred to as 'food intolerance', should be referred to as *non-allergic food hypersensitivity*". Thus, the group of non-IgE-mediated mechanisms is not mentioned in that text or as being part of food intolerance.

In the WAO document [1], the definitions are clear in the general introduction (Fig. 2). However, under "Food allergy" it is stated: "The appropriate term is *food allergy* when immunologic mechanisms have been demonstrated.... If IgE is involved in the reaction, the term IgE-mediated food allergy is appropriate. All other reactions should be referred to as non-allergic food hypersensitivity". There is a gap in not mentioning non-IgE-mediated allergic mechanisms.



#### Fig. 2

The principle of the EAACI/WAO nomenclature adopted to food allergy. (Original work of the author)

The matter of these two exclusions probably confuses some readers and opens up the possibility for using different symptoms to diagnose CMPA that includes non-IgE-mediated CMPA, and to add "I", i.e. using the term CMPA/I. The wording of the WAO nomenclature position paper should be changed to indicate that food allergy caused by non-IgE-mediated mechanisms exists.

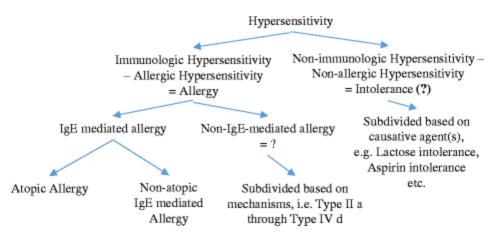
#### Future use of intolerance

"Intolerance to" is often used by lay persons to describe "not tolerating" or "getting symptoms from contact with" without bothering with the mechanism causing the "intolerance", thus rather similar to the EAACI/WAO term "hypersensitivity". Since intolerance is an accepted term, but not indicating allergy, maybe *intolerance*could be used as a substitute for *non-allergic/nonimmunological diseases*, which is an awkward. *Intolerance* could be introduced as a shorter term for *non-immunological hypersensitivity* similar to using *allergy* instead of *immunologically mediated hyperreactivity*. This would also have a positive effect: in the future *intolerance* will be opposite to *allergy*, i.e. it will indicate absence of any type of allergy, or immunological mechanism.

In addition, I believe it would be of value to discuss defining different non-IgEmediated and non-allergic (intolerant?) diseases in a future nomenclature position paper by WAO. Finally, since all mechanisms involved are not fully understood, an easily understood common name for non-IgE-mediated allergy/non-IgE-mediated immunological hypersensitivity should be introduced.

In the WAO position paper, non-atopic eczema is mentioned, but *non-atopic* is not used for food allergies. Thus, *non-IgE-mediated hypersensitivity/allergy* is proposed be named, "non-atopic food allergy", which is the opposite of *IgE-mediated food hypersensitivity* or *atopic food allergy*.

Dividing "non-IgE-mediated food allergy" based on the revised Gell and Coombs nomenclature [10], as proposed by Uzzaman and Cho, should be discussed [11]. The proposed basic principle is shown in Fig. <u>3</u>, including a proposal for sub-division of "non-IgE-mediated allergy" adding the present sub-groups of Type II and IV allergy.



### Fig. 3

Illustration of proposed minor changes of the food hypersensitivity nomenclature, using "intolerance" as short for "non-allergic hypersensitivity"/"non-immunological hypersensitivity". (Original work of the author)

#### Intolerance in media

The use of "intolerance" in lay media is often confusing. As an example, I refer to Wikipedia, Medical/biological intolerance (Table <u>3</u>) [<u>12</u>]. The introduction, "*Intolerance*, or *hypersensitivity*, includes but is not limited to allergy" is highly confusing. This introduction and several of the intolerances mentioned are certainly not acceptable (Table <u>4</u>).

Table 3

Medical/biological intolerance according to Wikipedia [12].

Intolerance, or hypersensitivity, includes but is not limited to allergy			
Cold intolerance	• Multiple chemical sensitivity		
• Drug intolerance	• Orthostatic intolerance (?)		
Exercise intolerance	Perfume intolerance		
• Fructose malabsorption	• Salicylate intolerance, also known as aspirin intolerance		
• Heat intolerance	Sucrose intolerance		
• Hereditary fructose intolerance	• Food intolerance		

• Lactose intolerance

• Gluten sensitivity

• Lysinuric protein intolerance

• Milk soy protein intolerance

Downloaded on June 1 2015

#### Table 4

The types of allergic mechanisms as described by Gell and Coombs [10], revision as proposed by Uzzaman and Cho [11]

No	Туре	Mechanism	Disease
Ι	Immediate type allergy	IgE	Anaphylaxis Atopic asthma, rhino- conjunctivitis immediate type urtica
II a	Cytotoxic or IgG/IgM mediated	IgG/IgM	Auto-immune diseases
II b	Antibody-mediated cell stimulating	Antibodies cell stimulation	Diffuse goitre Basedow's/Grave's of "Autoimmune" chronic idiopathic of
III	Immune complex mediated -	IgG/IgM - complement	Lupus erythematosus Epidermolysi
IV a	Macrophage activation	CD4(+)Th1 lymphocyte mediated with activation of macrophages	Granulomatous diseases Type I dia mellitus
IV b	CD4(+)Th2 eosinophilic reaction	CD4(+)Th2 lymphocytes and eosinophils	Chronic asthma and chronic rhinitis
IV c	Cytotoxic CD8(+) T lymphocyte incused apoptosis	Cytotoxic CD8(+) T lymphocytes Perforin-granzme B apoptosis	Stevens-Johnson syndrome Toxic e necrolysis
IV d	T-lymphocyte-driven neutrophilic inflammation	T-lymphocytes Neutrophilic inflammation	Pustular psoriasis Acute generalize exanthematous pustulosis

Furthermore, Wiktionary informs the following: "Intolerance: sensitivity to a food or drug; allergy. (medicine): food intolerance: the state of being intolerant; extreme sensitivity to a food or drug; allergy" [<u>13</u>].

#### **Future nomenclature**

I would propose that *non-IgE-mediated allergy* be subdivided according to Gel and Coombs; and allergic diseases, and diseases or symptoms with an obvious immunological background, but not yet with a fully understood mechanism [14], are mentioned under this heading. Furthermore, the often-used word "tolerance" with different contextual meanings, should be better defined unanimously, and *sensitization* vs. *clinical allergy* should be better defined.

To influence the use of "intolerance", it is essential that the WAO extends its nomenclature document with a more detailed description of nonimmunological diseases (intolerance?), by collaborating with competent adult and pediatric sister societies. Then, it is essential that the nomenclature be spread to relevant journals, societies and lay organizations.

# Conclusions

- Intolerance does not exist within the area of allergy and should not be part of the allergy/immunological hypersensitivity nomenclature.
- The mixed term "cow's milk protein allergy/intolerance" (CMPA/I) should be actively counteracted in collaboration with related societies.
- *Intolerance* is proposed to indicate gastrointestinal lack of enzyme-causing GI symptoms (lactose, fructose, sucrose intolerance).
- Intolerance or any other easily recognized term should be added to nonallergic/ non-immunologic hypersensitivity which is too awkward to be generally accepted. This action will clearly separate non-IgE-mediated hypersensitivity/allergy from non-immunologic hypersensitivity (/intolerance).
- Non-IgE-mediated hypersensitivity/allergy should be given a shortened name.

Other terms often used in discussions on allergy, such as "tolerance", "sensitization" vs. "clinical allergy" and "de-sensitization", should be better defined.

# Notes

Please see related Debate article: Debates in allergy medicine: food intolerance does exist, http://dx.doi.org/10.1186/s40413-015-0087-7

# Declarations

## Participation in the paper

I have been the only writer and responsible for the final manuscript.

**Open Access**This article is distributed under the terms of the Creative Commons Attribution 4.0 International License

(http://creativecommons.org/licenses/by/4.0/), which permits unrestricted use, distribution, and reproduction in any medium, provided you give appropriate credit to the original author(s) and the source, provide a link to the Creative Commons license, and indicate if changes were made. The Creative Commons Public Domain Dedication waiver

(http://creativecommons.org/publicdomain/zero/1.0/) applies to the data made available in this article, unless otherwise stated.

## **Competing interests**

The author declares that he/she has no competing interests.

# Authors' Affiliations

(1) Women's and Children's Health, University of Uppsala References

- Johansson SG, Bieber T, Dahl R, Friedmann PS, Lanier BQ, Lockey RF, et al. Revised nomenclature for allergy for global use: Report of the Nomenclature Review Committee of the World Allergy Organization, October 2003. J Allergy Clin Immunol. 2004;113(5):832–6. <u>View ArticlePubMedGoogle Scholar</u>
- Vandenplas Y, Gottrand F, Veereman-Wauters G, De Greef E, Devreker T, Hauser B, et al. Gastrointestinal manifestations of cow's milk protein allergy and gastrointestinal motility. Acta Paediatr. 2012;101(11):1105–9. doi:<u>https://doi.org/10.1111/j.1651-2227.2012.02808.x</u>.View <u>ArticlePubMedGoogle Scholar</u>
- 3. Vandenplas Y, Gutierrez-Castrellon P, Velasco-Benitez C, Palacios J, Jaen D, Ribeiro H, et al. Practical algorithms for managing common gastrointestinal

symptoms in infants. Nutrition. 2013;29(1):184–94. doi:<u>https://doi.org/10.1016/j.nut.2012.08.008</u>.**View ArticlePubMedGoogle** <u>Scholar</u>

- 4. Vandenplas Y, Group AS, Steenhout P, Grathwohl D. A pilot study on the application of a symptom-based score for the diagnosis of cow's milk protein allergy. SAGE open medicine [Internet]. 2014:2. doi:2050312114523423 (http://smo.sagepub.com/content/2/2050312114523423.full).
- Vandenplas Y, Dupont C, Eigenmann P, Host A, Kuitunen M, Ribes-Koninckx C, et al. A workshop report on the development of the Cow's Milk-related Symptom Score awareness tool for young children. Acta Paediatr. 2015;104(4):334–9. doi:<u>https://doi.org/10.1111/apa.12902.View</u> <u>ArticlePubMedGoogle Scholar</u>
- Vandenplas Y, Alarcon P, Alliet P, De Greef E, De Ronne N, Hoffman I, et al. Algorithms for managing infant constipation, colic, regurgitation and cow's milk allergy in formula-fed infants. Acta Paediatr. 2015;104(5):449–57. doi:<u>https://doi.org/10.1111/apa.12962</u>.View ArticlePubMedGoogle Scholar
- Dreborg S, Heine RG, Høst A, Varga E-A, Pettoello-Mantovani M, Çokugras H, et al. The management of food allergy in infants with special emphasis on cow's milk allergy. European Paediatric Association Newsletter. 2012-04-10 ed: EPA; 2012. p. 1–2<u>Google Scholar</u>
- Koletzko S, Niggemann B, Arato A, Dias JA, Heuschkel R, Husby S, et al. Diagnostic approach and management of cow's-milk protein allergy in infants and children: ESPGHAN GI Committee practical guidelines. J Pediatr Gastroenterol Nutr. 2012;55(2):221–9. doi:<u>https://doi.org/10.1097/MPG.0b013e31825c9482.View</u> <u>ArticlePubMedGoogle Scholar</u>
- Johansson SG, Hourihane JO, Bousquet J, Bruijnzeel-Koomen C, Dreborg S, Haahtela T, et al. A revised nomenclature for allergy. An EAACI position statement from the EAACI nomenclature task force. Allergy. 2001;56(9):813– 24.View ArticlePubMed

- 10.Gell PGH, Coombs RRA. The classification of allergic reactions underlying disease. In: Coombs RRA, Gell PGH, editors. Clinical Aspects of Immunology. London: Blackwell Science; 1963.<u>Google Scholar</u>
- 11.Uzzaman A, Cho SH. Chapter 28: Classification of hypersensitivity reactions. Allergy Asthma Proc. 2012;33 Suppl 1:S96–9. doi:<u>https://doi.org/10.2500/aap.2012.33.3561</u>.**View ArticlePubMedGoogle** <u>Scholar</u>
- 12.Wikipedia. Intolerance, Medical/biological. Wikipedia. 2015. http://en.wikipedia.org/wiki/Intolerance#Medical.2Fbiological. Accessed April 23rd 2015.
- 13.Wiktionary. Food Intolerance. Wiktionary. 2015. http://en.wiktionary.org/w/index.php?title=Special:Search/food\_intolera nce&go=Go. Accessed May 20th 2015.
- 14.Nowak-Wegrzyn A, Katz Y, Mehr SS, Koletzko S. Non-IgE-mediated gastrointestinal food allergy. J Allergy Clin Immunol. 2015;135(5):1114–24. doi:<u>https://doi.org/10.1016/j.jaci.2015.03.025</u>.